


(i) indesit



Model type: ARWL129NA

Commercial code: 63075











General notes

Technical Documentation guidelines	

You can find herewith some generic information to simplify cunsulting of technical documentation:

- 1. Models of same range share the same exploded views, which report the richest set of spare parts:generally, a model does not necessarly have a related spare part for each particular shown on exploded views.
- 2. Some spare parts can not be represented directly on the exploded views (instruction booklets, specific kit, etc...). You can find those codes in the spare parts list with the same reference of particular where spares are installed or with references 099, 999. Instruction booklets, once managed, appear with 000 reference.
- 3. On the higher right site of each exploded view there is a serial number which indicates the beginning of the production of certain range:some models might have more than an exploded view for a given category, each distinguished by a different serial no and linked to another spare parts list, In this case, serial no is required to supply the right spare part code. Exploded view to be considered is the one with a more recent serial no. but previous than the one of the model that needs assistance.
- 4.Exploded views might require further updates even after publishing. Addition of new spares will go on following the already existing numeration references. Revision number of an exploded view is shown into last four digits of serial number into upper right hand corner.
- 5. The spare parts list associated to an exploded view shows related codes of spares managed for a certain model; for each spare part other informations are available:

REF: reference no of spare into a table; SUBSTITUTE: list of spare(s) which can replace a code but that keeps same functional characteristics

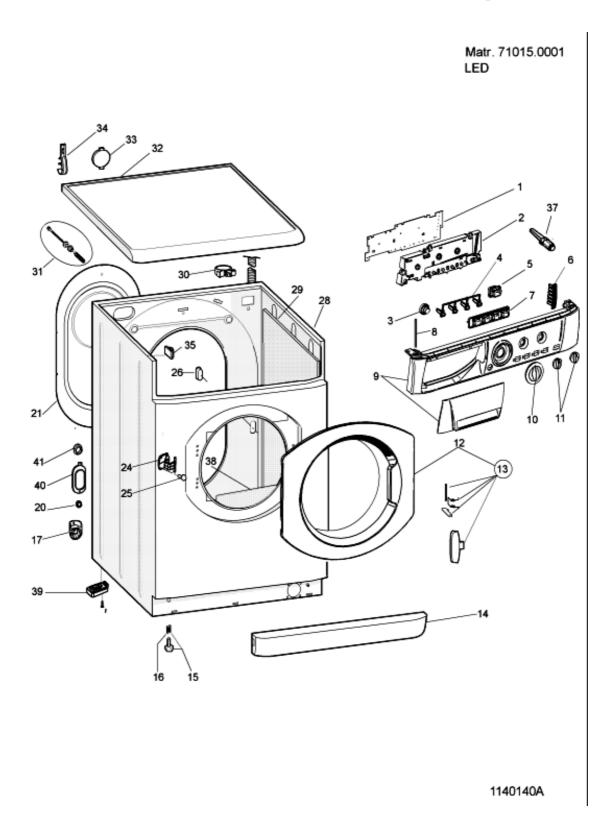
INDUSTRIAL CODE: list of variables of a model (shown into model label) where such spare is used; NOTICE: code of information(s) to refer to complete technical intervention, track for changes or to find correct spare part code.

- 6. Some notices, into a same section are generic therefore cannot be directly linked to a spare part. In order to assist a model in the best way as possible, it is helpful to pay attention to all notices and constantly verify documentation updates
- 7. Technical documentation cover shows model name and its commercial codes





1140140A Exploded views







1140140A Spare parts

list

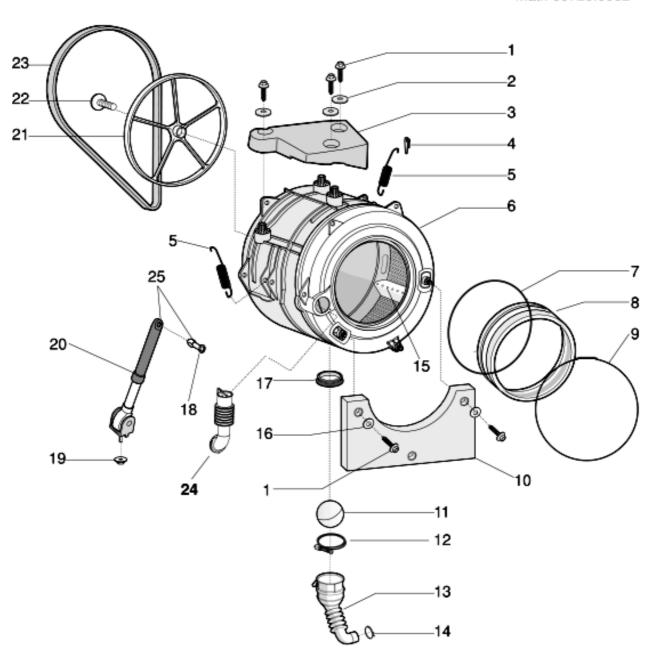
Ref.	Code	From	To S/N	Substitute	Description	Notice	Industrial
001	C00259416				display led 3 knobs evoii ariston		
002	C00259287				pcb support led		
003	C00276613				pushbutton white pw on/off led		
004	C00255148				light guide option		
005	C00276618				pushbutton white pw start/pause		
006	C00255147				light guide status		
007	C00276616				option buttons ariston led usa		
008	C00091882				pivot pin drawer front 106.5x5		
009	C00276601				control panel & handle arwl 129		
010	C00276619				wash timer knob white pw led		
011	C00276603				option knob pw ar usa		
012	C00276591				door frame+glass ariston usa wm		
013	C00276593				door handle kit - white pw ariston		
014	C00270809				plinth white pw na		
015	C00087084				foot		
016	C00083828				foot spring (11x8.5mm)		
017	C00064550				drain hose holder		
017	C00064755				drain hose collar		
021	C00116851			1 x C00116923	rear cover - white pw		
024	C00254619				hinge		
025	C00256725				screw testfer m4 x 16 mm		
026	C00143911				blanking plate-rear(test plug) ul		
028	C00116539				cabinet white standard pw evoii		
031	C00145769				transit bolt		
032	C00270807				top pw + plate ariston na		
034	C00046667				wiring stop		
035	C00141387				cable clamp hose		
037	C00255691				start lens		
099	C00012687				self-tapping screw hi-lo 3,5x13		





1180270 Exploded views

Matr. 60720.0002



1180270





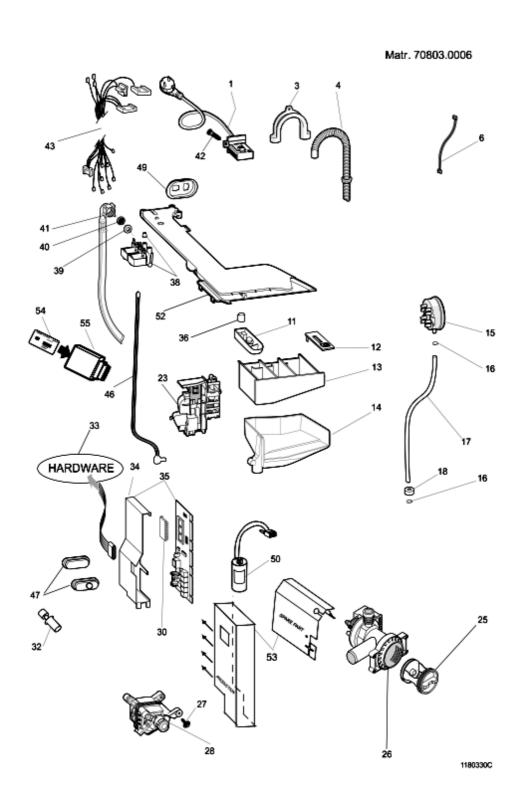
Spare parts list

Ref.	Code	From	To S/N	Substitute	Description	Notice	Industrial
001	C00194611				screw.pl28 9.5x50 tmtfr t40		
001	C00194612				screw larger diameter 11.3x50 kit		
003	C00119110				upper counterweight 12.5 kg		
004	C00141682				anchorage pad - suspension		
005	C00145754				suspension spring - tank		
006	C00276312				tank plastic 52lt.allp.ultra usa ul		
007	C00092155				door seal- rear retainer		
008	C00262267				door seal 30x30mm		
009	C00092156				door seal retainer front		
010	C00145205				front counterweight 11,4 kg		
011	C00092172				ball oko evo ii		
012	C00094908				hose clamp		
013	C00274662				outlet hose		
014	C00092411			1 x C00094908	hose clamp		
015	C00064789				lifter - extractable		
018	C00118593				plastic expansion peg		
019	C00271652				nut romob m6x20x1,5		
021	C00199343				drum pulley d=280 mm h=20 mm		
022	C00051739			1 x C00064786	m8 x 20 tefl. 10.9 screw		
023	C00119126				belt 1201 - 1198 j6		
024	C00066183				hose dispenser to tank		
025	C00140744				shock absorber 100 n kit		





1180330C Exploded views







1180330C Spare parts list

Ref.	Code	From	To S/N	Substitute	Description	Notice	Industrial
001	C00276595				supply cable usa		
003	C00019902				plastic -u- to make drain hose		
004	C00091775				drain hose to sink		
011	C00046152				additive container		
012	C00046154				additive cover		
013	C00046148				soap dispenser drawer (rotary)		
014	C00276598				dispenser body usa ul		
015	C00257922				pressure switch 1 l. 85-60 ul		
016	C00092412				hose clamp		
017	C00144077				pipe pressostat l= 540mm. evo ii		
023	C00257924				thermal lock ul		
025	C00045023				filter handle		
025	C00045025				filter seal		
025	C00045027				pump filter kit		
026	C00112504				self cleaning pump 120v 60hz		
027	C00094744				screw locking motor/tub		
028	C00257889				motor three phase (stator 40) vpl		
032	C00083915				thermistor ntc		
035	C00254529				module three phase + eeprom		
036	C00046157				stopper detergent container		
038	C00064534				seal - dispenser to valve		
038	C00110452				electrovalve 1way 5,5lt hot rst2.5		
038	C00110453				electrovalve ie2u 7lt.rst2,5 120v		
039	C00005572				sealing washer-mains inlet hose		
041	C00112930				inlet hose with usa		
042	C00092348				self-scraping screw 3,5x8		
043	C00276642				wiring pressure switch-sensor-		
043	C00276643				wiring evp evl ntc (module j8)		
043	C00276644				wiring comunic. display		
043	C00276645				cablage door lock (j4)		
043	C00276646				wiring pump-motor-module j9		
043	C00276647				wiring earth		
046	C00256761				emergency door release strap		
047	C00112437				hole for heating element		
049	C00257907				electrovalve support 2 ev usa		





1180330C Spare parts list

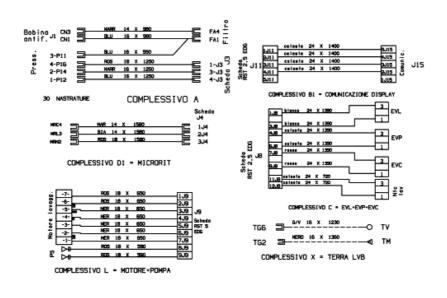
Ref.	Code	From	To S/N	Substitute	Description	Notice	Industrial
050	C00257890				supressor filter ul		
052	C00276599				hopper cover 2e 3u r 2.5 wm usa		
054	C00276621				card arwl129na 8kb sw		
055	C00272306				smart reader for card 8kb 32kb +		
099	C00065185				bolt m4.5 x 11		





Electric schemes and links

Cod. 16002090200



16002090200





Legend

Legend: 16002090200